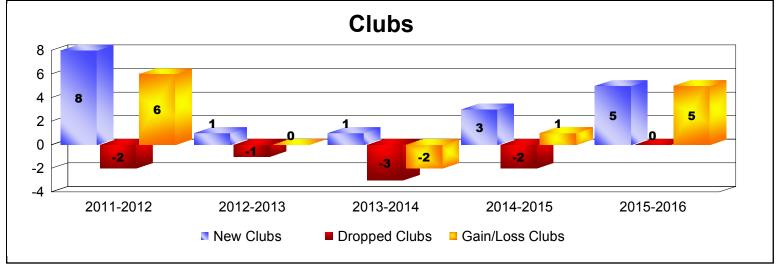
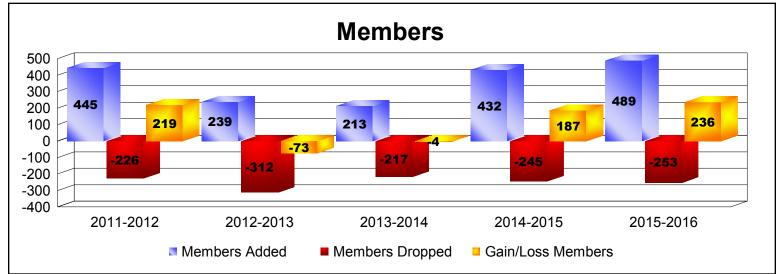
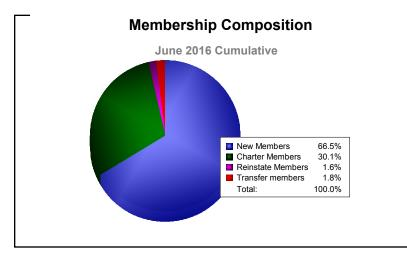
District 308 B2

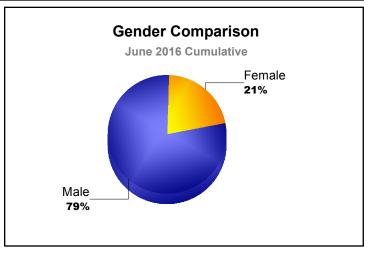
As of June 2016 Cumulative

Year	New Clubs	Dropped Clubs	Gain/ Loss Clubs	New Members	Charter Members	Reinstate Members	Transfer Members	Total Member Added	Total Members Dropped	Gain/ Loss Members
2011-2012	8	-2	6	247	176	9	13	445	-226	219
2012-2013	1	-1	0	173	27	29	10	239	-312	-73
2013-2014	1	-3	-2	172	33	5	3	213	-217	-4
2014-2015	3	-2	1	266	110	50	6	432	-245	187
2015-2016	5	0	5	325	147	8	9	489	-253	236
Average	4	-2	2	237	99	20	8	364	-251	113









MBR0065 Page 1 of 1 9/15/2016 10:43:18AM